


# Schindler 3000 Plus (AP) Stylish, functional and flexible



# Schindler modernization solutions Keeping passengers moving

We're using our globally renowned expertise to provide you with the very best elevator modernization solutions. Our Swiss-precision engineering and proven systems improve the reliability, safety, performance and aesthetics of your elevator – increasing your building's overall value.



### Benefit from latest technologies

Our replacement elevators allow your passengers not only to enjoy noticeably smoother, quieter operation but also another level of passenger experience thanks to digitally enhanced mobility. Residents and tenants will appreciate the additional comfort and convenience your modernization brings to their life. Enjoy seamless mobility with no complaints.

### Minimal downtime and disruption

Our global competencies and expertise make it sure to minimize building adaptations and optimize the installation process when replacing your elevator, setting new standards in the field. In fact, installing our replacement elevators requires up to 40% less time than a conventional replacement. That means that residents can look forward to minimum disturbance and downtime, and you can enjoy a professional and hassle-free process from ordering to handover.





# Improved safety and code compliance

Safety is a top priority at Schindler. Our new, modular-platform product range ensures improved safety for customers, visitors, residents and passengers. Our elevator systems meet the latest EU safety requirements and is EC type-certified according to the latest regulations (New Lifts Directive 2014/33/EU, European lifts standards EN 81-20/50, European standard EN 81-21 for new lifts in existing buildings, and optionally European standard EN 81-70 regarding accessibility to lifts for persons with disabilities).



# Schindler 3000 Plus Stylish, functional and flexible

Schindler 3000 Plus is made to be flexible in every way and fits perfectly in your building. Tailored to multiple applications in any urban environment, it will give your building a new lease on life, increasing its value and functionality. Select from a full spectrum of styles, colors and options to find the best possible match for your building.

Schindler 3000 Plus is part of Schindler's new modularplatform replacement product range for residential and commercial buildings worldwide, from low-rise to mid-rise and from basic to sophisticated requirements.

### Key figures

Capacity	320–1150 kg
Travel height	Up to 75 m
Stops	Max 25 stops
Speed	1.0 – 1.75 m/s
Drive system	Machine-room-less, eco-friendly regenerative drive technology, frequency controlled
Group size	Up to 8 cars
Entrances	One- or two-sided
Interior	3 interior design lines, fresh wall colors and wide range of fixtures, and bare car option
Energy efficiency classification	Class A, according to ISO 25745-2*

### Designed to fit – built to last

Engineered to Swiss standards for 24/7 operation and for a perfect fit.

### Outstanding flexibility

The widest range of applications and maximum flexibility in car dimensions along with door sizes and position.

### Future ready

Elevators designed to interface with nextgeneration technologies.

### **PORT Technology**

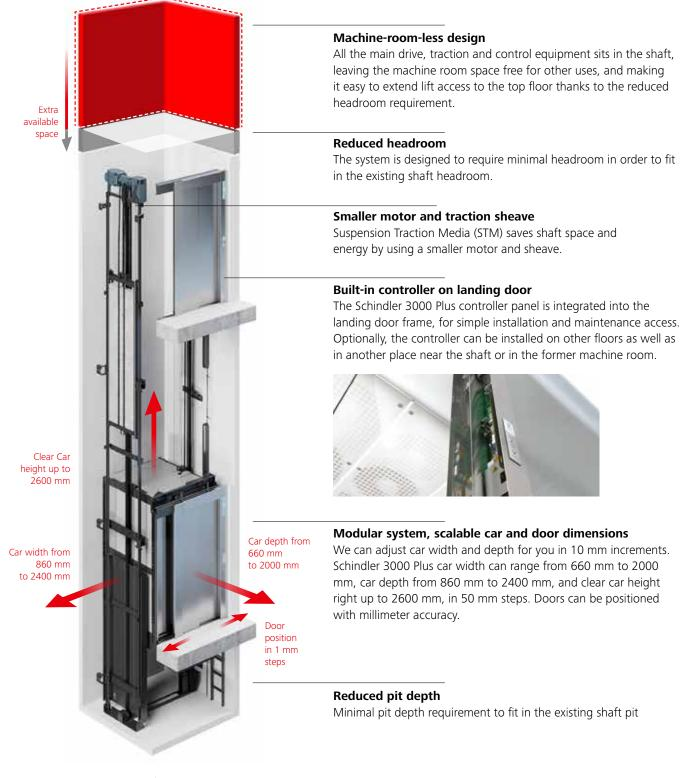
Optionally, an integrated building security access solution with increased elevator efficiency and comfort.

### Multiple design options

Three full-design lines to complement your building interior, or choose your own design.

# Outstanding flexibility The best use of space

Schindler 3000 Plus has outstanding architectural flexibility for car, door and shaft dimensions. Less space taken up by components means more room and comfort for your passengers.



# Flexible Door Dimensions Adaptable to any space

Avoiding changes to the landing walls and floor is very important when replacing an elevator. Schindler 3000 Plus offers a large variety of door types and layouts to fit the existing space perfectly, eliminating the need for modifications and resulting in easy installation.




#### Door types and dimensions

The door width is adjustable in 100mm increments from 600 mm to 1200 mm, and the height from 2000 mm to 2400 mm in 50 mm increments with a choice of telescopic (T2) or center-opening doors (C2, C4) for single or double entrance (through-loading). For specific cases a flat symmetric or asymmetric C4 panel door is also available.



### Metal front

Metal extension fronts combined with the landing doors are also available to partially or fully cover the landing shaft front.



#### Frameless landing doors

As an alternative to standard box-framed landing doors, frameless doors (which reuse existing landing frames) are also available to preserve the existing finishing of your landing.

# Future-ready Schindler elevators designed for next-generation technologies

Our Schindler RePlace elevators allow your passengers not only to enjoy noticeably smoother and quieter operation, but also another level of passenger experience thanks to digitally enhanced mobility. A modernization introduces leading technologies, such as intelligent electronic diagnostics, to further support the management and maintenance of your equipment into the future.



### Plan & Design online

Find the right design for your elevator. Our online **Plan & Design Tool** allows you to test out different wall colors, ceiling types, etc. to find the perfect match for your existing lobby design.



### Innovations in installation

Schindler's new **INEX (Installation Excellence)** method not only reduces construction preparation and resources for our customers, it also improves safety and efficiency on site.

Our autonomous self-climbing robot system – **Robotic Installation System** for Elevators (Schindler R.I.S.E.) – will enhance quality and speed of construction while maintaining safety on site in the near future.



### Smart operation – switching to digital


All our new elevators are fully enabled for **Schindler Ahead** – our IoT (Internet of Things) portfolio of services. With Schindler Ahead, we make sure that our customers can step confidently into the digital era.

- Maximize uptime with Ahead Remote Monitoring

With digital connectivity, issues can be detected and addressed well before service is affected. This helps facilities take timely action to minimize downtime.

- Real-time insights with Ahead ActionBoard

Ahead ActionBoard provides operational, performance and commercial information in real time, giving customers clear, instant oversight of their entire elevator and escalator portfolio.








## Navona Functional and durable

Clarity and comfort in your car with this robust design line. Fresh colors, durable accessories, and the option of several different floors make Navona an excellent choice for residential applications. Elegant stainless steel options are also available for rear and side walls.



Ceiling*	Painted White Aluminum	Stainless Steel Hairline (443 or 304)			
Lighting	Line	Round Spots	Center light		
Walls	Painted Capri Yellow	Painted San	Painted Polar		
	Yellow Painted Riga Grey	Marino Blue Stainless Steel Hairline (443 or 304)	White		
Car door & fronts	Painted White Aluminum	Stainless Steel Hairline (443 or 304)	Stainless Steel Lausanne Linen (304)	Stainless Steel Montreux Mirror (304)	
Landing doors	Painted Bordeaux Red	Painted Havanna Gold	Painted White Aluminum	Painted Vienna Beige	Painted Riga Grey
	Painted Light Grey	Stainless Steel Brushed Vibration (304)	Stainless Steel Hairline (443 or 304)	Stainless Steel Polished Mirror	Bare Steel
Skirting					
	Protruding	Flush			
	Protruding Aluminium Anodized	Flush			
Floor	Aluminium	Flush Rubber Speck led Black			

\*Ceiling panel design dependent on car size

Note: Specifications, options and colors are subject to change. All cars and options illustrated in this brochure are representative only. The samples shown may vary from the original in color and material.

# Times Square Modern and versatile

Determine your contemporary look. Choose from warm or cool colors to create a fresh look, or combine the options to enhance contrast for more depth. Times Square adds distinctive features to any public, commercial, or residential building.

Car operating panel: Linea 100 Full Height

Skirting: Protruding Stainless Steel Hairline

Surface Mounted

Floor: Rubber Speckled Black

# x в 101 Times Square 0 1 Lighting: Round Spots Ceiling: Stainless Steel Hairline Walls: Stainless Steel Hiarline

Ceiling*	Painted White Aluminum	Stainless Steel Hairline (443 or 304)	Stainless Steel Montreux Mirror (304)		
Lighting Includes all Navona options plus:	) ( ) ( Bracket	Indirect	Square Spots	Bare ceiling	
Walls	Stainless Steel Lausanne Linen (304)	Stainless Steel Montreux Mirror (304)	Stainless Steel Hairline (443 or 304)	Glass (rear wall only)	
	Laminate Cadiz Blue	Laminate Raven- na Orange	Laminate Suez Grey		
Car door & fronts	Painted White Aluminum	Stainless Steel Hairline (443 or 304)	Stainless Steel Lausanne Linen (304)	Stainless Steel Montreux Mirror (304)	
Landing doors	Painted Bordeaux Red	Painted Havanna Gold	Painted White Aluminum	Painted Vienna Beige	Painted Riga Grey
	Painted Light Grey	Stainless Steel Brushed Vibration (304)	Stainless Steel Hairline (443 or 304)	Stainless Steel Polished Mirror	Bare Steel
Skirting	Protruding	Flush			
	Aluminium Anodized				
Floor	Rubber Speck- led Light Grey	Rubber Speck led Black			
	Artificial Granite Sand	Artificial Gran îte Brown	Artificial Granite Grey	Artificial Granite Black	Bare

\*Ceiling panel design dependent on car size

Note: Specifications, options and colors are subject to change. All cars and options illustrated in this brochure are representative only. The samples shown may vary from the original in color and material.

## Park Avenue Sophisticated and elegant

A touch of class. Wooden and textured laminates or backpainted glass walls create a rich, contemporary ambiance. Or, you can create a luxury feel with stainless steel in different finishes or decorative glass. Matched lighting completes Park Avenue's elegance.




Ceiling*	Stainless Steel Hairline (443 or 304)	Stainless Steel Montreux Mirror (304)	Stainless Steel Zurich Dark Brushed (304)	Stainless Steel Doha Gold (304)	
Lighting	Line	Round Spots	) ( ) ( Bracket	Square Spots	Center light
	Indirect	Bare ceiling			
Walls	Laminate Kashmir Blue Glossy	Laminate Toronto Titanium Glossy	Laminate Pe tersburg Amber Glossy	Laminate Stockholm Grey Glossy	Laminate San- torini White Glossy
	Laminate Birmingham Anthracite Glossy	Laminate Ox- ford Blue	Laminate Vancouver Wood	Laminate Arosa Wood	Glass (rear wall only)
	Stainless Steel Zurich Dark Brushed (304)	Stainless Steel Doha Gold (304)	Stainless Steel Hairline (443 or 304)	Stainless Steel Montreux Mirror (304)	Stainless Steel Lausanne Linen (304)
Car door & fronts	Stainless Steel Doha Gold (304)	Stainless Steel Hairline (443 or 304)	Stainless Steel Lausanne Linen (304)		
	Stainless Steel Montreux Mirror (304)	Stainless Steel Zurich Dark Brushed (304)			
Skirting	Protruding	Flush	Aluminium Anodized		
Floor	Rubber Speck led Light Grey	Rubber Speck led Black			[]
	Artificial Granite Sand	Artificial Gran ite Brown	Artificial Granite Grey	Artificial Granite Black	Bare

\*Ceiling panel design dependent on car size

Note: Specifications, options and colors are subject to change. All cars and options illustrated in this brochure are representative only. The samples shown may vary from the original in color and material.


# Mirrors Ensuring optimal appearance

Mirrors heighten the sense of space, depth, and comfort in elevators – and provide a vital service for passengers. Your elevator can be fitted with a full-height or half-height safetyglass mirror on the side or rear wall of the car.



# Handrails A wide choice of shapes and finishes

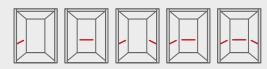
Handrails convey a feeling of security. Schindler stainless steel handrails are designed to blend with car interiors, shapes and textures, and can be mounted to the side and rear walls. Available in curved, straight, straight with curved ends, and revolving layouts.



### 

### Customize your handrails

Handrails convey a feeling of security. Our handrails are designed to blend with car interiors, shapes and textures.



The handrails can be mounted in different combinations of side and rear walls, either only one handrail piece on the rear or side walls, two handrail pieces on the side walls or handrails on three walls. They can be connected straight or revolving.



Choose the handrail shape you prefer:







Straight, straight with curved ends, or curved.


01	Stainless Steel Montreux Mirror
02	Satinless Steel Luzern Brushed
03	Stainless Steel Hairline
04	Painted White Aluminum



# fixture models



From simple to digitally-enabled, Schindler offers a fixture to complement the design of your elevator. With sleek finishes and flexible options, our fixtures ensure the comfort and accessibility for all.



Note: Surface Mounting offered as standard

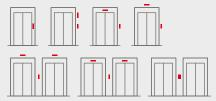
01

# Fixtures Linea 100

Linea 100 offers functional surface-mounted design in stainless steel. The integrated white glass display comes with a large, easily readable red LED dot matrix floor indicator. Push buttons have clear red illumination when a call is recognized.

01*	Full height car operating panel
02	Half height car operating panel
03	Half height car operating panel (EN:81-70)
04a	Landing indicator panel with direction
04b	Landing indicator panel with direction & position
05	Landing operating panels
06	Key switch box car operating panel
07	Name/information plate
08	Horizontal car operating panel (EN:81-70)

#### Landing arrangements



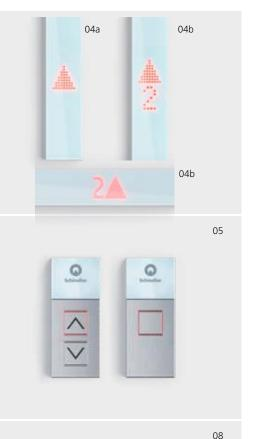
Choose your optimal landing arrangements for simplex and multiplex installations, surface or wall mounting.

06



03

07







# Fixtures Linea 120

The convenience of our typical user interface converted to a touch version. The stylish design is in resistant glass with light indication to signal all functions, and dot matrix displays with large, easily readable red LEDs.

		02	03a
01 Car operating panel	2 🔺		<u>.</u>
02 Car operating panel with key switch	-		
03a Landing indicator panel with direction	0		
03b Landing indicator panel with direction & position	-		
04 Key switch			
05 Landing operating panels   06 Name / information plate	-		
Landing arrangements	<b>a</b> 4 5 0 1 2 -1 ** <b>a</b> 0		2
04	0 0	05	06
	Schindler COUL		

### Schindler Middle East and North Africa For more information, please contact your local office



#### Bahrain Jalal Schindler Lifts & Escalators Co. W.L.L. P.O. Box 5963, Manama Tel. +973 17 714 242 Fax +973 17 717 191 Email: info.bh@schindler.com

#### Irag & Jordan

Schindler for Elevators and Escalators L.L.C Ruby 2 Building, Umm Al Sheif, Sheikh Zayed Road, P.O. Box 115117, Dubai Tel. +971 4 376 0000 Fax +971 4 380 5502 Email: export.ae@schindler.com

#### Sultanate of Oman

Mass International Co. LLC P.O. Box 2204, PC-112, Ruwi Tel. +968 244 87268 Tel. +968 244 87628 Fax +968 244 89708 Email: info@massinternational.om

#### Saudi Arabia

Schindler Olayan Elevator Co. Ltd. Kamal Adham H.Q. Bldg. Hail StreetALRuweis AL-Mabani Bldg. 2nd + 3rd Floors P.O. Box 1150, Jedda 2143 Tel. +9661 2 646 8600 Fax +9661 2 651 2948 Email: info.sa@schindler.com

#### Schindler Middle East & North Africa HQ

Ruby 2 Building, Umm Al Sheif, SheikhZayed Road, P.O. Box 115117 Dubai, United Arab Emirates Tel. +971 4 376 0000 Fax +971 4 380 5502 Email: info.mena@schindler.com

### Egypt

Schindler Ltd. 1 Aly Rashed St., Star Capital 1, First Floor, P.O. Box 5079, Block 9, Salmiya, Kuwait City Stars Complex, Heliopolis, Cairo, Egypt Tel. +2 02 16 808 Tel. +2 02 248 01 939-42 Fax +2 02 248 01 998 Email: info.eg@schindler.com

#### Lebanon

Schindler Lebanon S.A.L. 3rd Floor, Centre Hage, Main Internal Street, Antelias, Metn Lebanon Tel. +961 4 417 750 Fax +961 4 413 750 Email:info@lb.schindler.com

#### Palestine

International Elevators Group (IEG) P.O. Box 3816, Palestine Tel. +970 2 2403781 - 4 Fax +970 2 2403785 Email: info@ieg-ptal.com

#### United Arab Emirates

Schindler for Elevators and Escalators L.L.C Ruby 2 Building, Umm Al Sheif, Sheikh Zayed Road, P.O. Box 115117, Dubai Tel. +971 4 376 0000 Fax +971 4 380 5502 Email: info.ae@schindler.com



This publication is for general informational purposes only and we reserve the right at any time to alter the services, product design and specifications. No statement contained in this publication shall be construed as a warranty or condition, expressed or implied, as to any service or product, its specifications, its fitness for any particular purpose, merchantability, quality or shall be interpreted as a term or condition of any service or purchase agreement for the products or services contained in this publication. Minor differences between printed and actual colors may exist

Released: April 2024

#### Kuwait

Mass Tech for Elevators and Escalators Tel. +965 9227 1000 Tel. +965 9227 2000 Fax +965 2574 7002 Email: info@masskw.com

#### Libya

Altagnia Alhadetha Co. P.O. Box 4184, Benghazi Tel. +218 61 2236332 Fax +218 61 2224642 Email: info@altagnia.com

#### Oatar

Al Doha Schindler Elevators & Escalators Co. WLL 272 Office Bldg, Wholesale Market St., Abu Hamour Area P.O. Box 22127, Doha Tel. +974 4 451 3801 Fax +974 4 451 3805 Email: info.ga@schindler.com